
## Keysight Technologies

Waveguide Harmonic Mixers

M1970E 60 to 90 GHz M1970V 50 to 75/80 GHz M1970W 75 to 110 GHz

Technical Overview





## Introduction

The Keysight Technologies, Inc. M1970E/V/W waveguide harmonic mixers are un-preselected mixers designed to extend the frequency range of Keysight's high-performance signal analyzers (N9040B UXA, N9030A PXA, N9020A MXA, and N9010A EXA) for millimeter-wave applications up to 110 GHz.

Embedded with smart features, the smart mixers provide the most efficient test setup and measurement accuracy that's needed in demanding mixer application test environment. These smart mixers use a simple USB plug-and-play connection that can automatically configure the UXA, PXA, MXA and EXA to detect the specific mixer connected, then download conversion loss data and automatically compensate for local oscillator path loss. Therefore, it greatly shortens the overall start up operation and technically improves the overall DANL and TOI of your test systems with excellent conversion loss and amplitude accuracy.

Break free from conventional harmonic mixing test methods and discover the smarter solution using the M1970E/V/W waveguide harmonic mixers and the N9040B UXA, N9030A PXA, N9020A MXA and N9010A EXA signal analyzer solutions.

# Go *smart* with harmonic mixing

Most efficient test setup with excellent performance when combined with Keysight's N9040B UXA, N9030A PXA, N9020A MXA and N9010A EXA signal analyzers

#### Smart Features:

- Automatic amplitude correction and transfer of conversion loss data through USB plug and play features
- Automatic LO amplitude adjustment to compensate for cable loss (up to 3 m or 10 dB loss)
- Auto-detect mixer model/serial number when used with the N9040B UXA, N9030A PXA, N9020A MXA and N9010A EXA signal analyzers:
  - Automatic setting of default frequency range and LO harmonic numbers
  - Automatic LO alignment at start up
- Excellent conversion loss of 27 dB maximum and excellent amplitude calibration accuracy

## Specifications

Specifications refer to the performance standards or limits against which the M1970E/V/W waveguide harmonic mixers are tested.

Typical characteristics are included for additional information only and they are not specifications. These are denoted as "typical", "nominal" or "approximate" and are printed in italic.

Specifications subject to change.

Specification	M1970E	M1970V Option 001	M1970V Option 002	M1970W		
Frequency range	60 to 90 GHz	50 to 75 GHz	50 to 80 GHz	75 to 110 GHz		
LO harmonic number <sup>1</sup>	-6/-8	-6		-8		
LO input frequency range <sup>2</sup>	9.42 to 12.56 GHz	8.39 to 12.56 GHz	8.39 to 13.39 GHz	9.42 to 13.80 GHz		
Maximum conversion loss <sup>3</sup>	27 dB	23 dB		25 dB		
Calibration accuracy (nominal) <sup>4</sup>	± 2.2 dB					
Maximum LO power	20 dBm					
Maximum CW RF input level	20 dBm (100 mW)					
Maximum RF peak pulse power	24 dBm with < 1 μsec pulse (average power: + 20 dBm)					
Odd order mixing product suppression (nominal)	15 dB					
Gain compression level (< 1dB) (nominal)	0 dBm					
Input SWR (nominal)	2.6					
Noise figure (nominal) <sup>5</sup>	38 dB	34	dB	36 dB		
System displayed average noise level (DANL) at 1 Hz resolution bandwidth (nominal) <sup>6</sup>	-136 dBm	-141	dBm	-138 dBm		

Supplemental characteristic				
CE data storage method	EEPROM			
Automatic amplitude correction and transfer of conversion loss data	YES			
Automatic LO amplitude adjustment	YES			
Automatic run calibration when time and temperature changes	YES			
LO amplitude	LO requirement provided by compatible signal analyzers.  Maximum cable loss 10 dB nominal.			
USB requirements	5 V nominal, 500 mA maximum			
IF bandwidth <sup>7</sup>	200 to 500 MHz			
IF/LO connector	SMA (f)			

- 1. "-" signifies that the LO frequency times the LO harmonic number is higher than the RF input frequency. LO X N = RF + IF.
- 2. Exact LO frequency is dependent on the IF path setting of the signal analyzer.
- 3. Conversion loss value shown includes the effect of an internal IF amplifier.
- 4. Calibration accuracy is the difference between the conversion loss factors measured and programmed into the M1970E/V/W at the factory and the actual conversion loss of the mixer experienced when used with an X-series signal analyzer with option EXM. The values shown include test system uncertainty, interpolation error, and the effects of the difference between the X-series environment and the factory calibration environment. The system amplitude accuracy is worse than this M1970E/V/W only calibration accuracy due to SWR effects between the M1970E/V/W and the X-series IF input, and due to Gain Accuracy at the IF input in Option EXM of the X-series analyzer used.
- 5. The values shown are the noise figures of the M1970E/V/W alone. They include effects of the internal IF amplifier. The system noise figure when connected to an X-series analyzer will be higher, by nominally 0.8 dB.
- 6. System DANL includes the effect of an X-series analyzer and cable as well as the M1970E/V/W. DANL is defined with log-scale averaging according to the industry conventions. The noise densitiy is approximately 2.25 dB higher than DANL.
- 7. The M1970E/V/W are designed to work with the UXA/PXA/MXA/EXA IF frequencies. With PXA Option CR3, other IF frequencies can be supported for special applications.

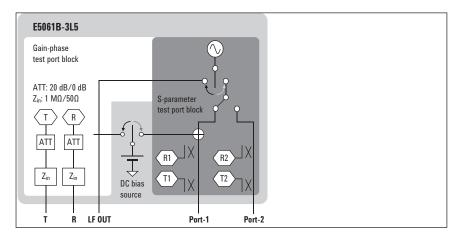


Figure 1. Keysight M1970V conversion efficiency versus frequency (typical)

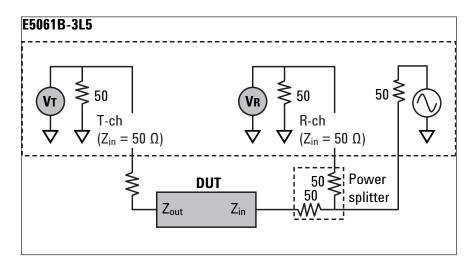


Figure 2. Keysight M1970W conversion efficiency versus frequency (typical)

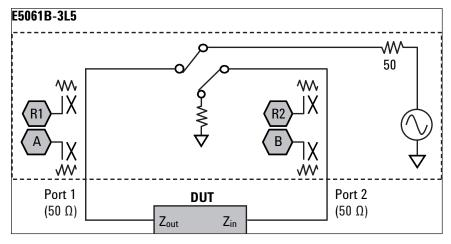


Figure 3. Keysight M1970E conversion efficiency versus frequency (typical)

## **Environmental Specifications**

Keysight M1970E/V/W waveguide harmonic mixers are designed to fully comply with Keysight Technologies' product operating environmental specifications. The following are the summarized environmental specifications for these products.

#### Temperature range

Operating  $0 \text{ to } 55 \,^{\circ}\text{C}$  Storage  $-40 \text{ to } 70 \,^{\circ}\text{C}$ 

Relative humidity

Operating 95 % RH at 40 °C (non-condensing)

Shock

End use handling shock Half sine wave form

Transportation shock 30 g

**Vibration** 

Operating 0.21 g rms Survival 2.09 g rms

**Altitude** 

Operating < 4,572 meters (15,000 feet)

**ESD** immunity

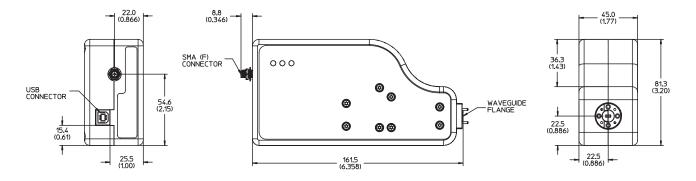
Direct discharge 6.0 kV per IEC 61000-4-2 Air discharge 15 kV per IEC 61000-4-2

#### Mechanical dimension\*

Does not include SMA connector

Model	Flange	Weight	Height	Width	Length
M1970E	UG-387/WR-12	0.70 kg (1.54 lbs)	45.0 mm (1.7 in)	81.3 mm (3.2 in)	161.5 mm (6.4 in)
M1970V (Option 001)	UG-385/U WR-15				
M1970V (Option 002)					
M1970W	UG-387/U-M WR-10				

<sup>\*</sup>Dimensions are in mm (inches) nominal, unless otherwise specified.



Mechanical dimension for M1970E/V/W

## **Ordering Information**

**M1970E** 60 to 90 GHz waveguide harmonic mixer

M1970V

Option 001 50 to 75 GHz waveguide harmonic mixer Option 002 50 to 80 GHz waveguide harmonic mixer

M1970W 75 to 110 GHz waveguide harmonic mixer

LO cable options (optional)1

Option 101 1 meter LO cable Option 102 3 meter LO cable

USB cable options (optional)1

Option 201 1.8 meter USB cable Option 202 3 meter USB cable

**Jackstand** 

Option 301<sup>2</sup> Standard jackstand for mixer

Recommended signal analyzers

N9040B UXA signal analyzer, 3 Hz to 26.5 GHz www.keysight.com/find/uxa
N9030A PXA series signal analyzer, 3 Hz to 50 GHz www.keysight.com/find/pxa
N9020A MXA series signal analyzer, 10 Hz to 26.5 GHz www.keysight.com/find/mxa
N9010A EXA series signal analyzer, 10 Hz to 44 GHz

www.keysight.com/find/exa

#### Note:

- The cable options is defaulted to LO (1 meter) and USB (1.8 meter) if no selection is made.
- 2. Option 301 is also orderable as standalone products.

### **Evolving Since 1939**

Our unique combination of hardware, software, services, and people can help you reach your next breakthrough. We are unlocking the future of technology. From Hewlett-Packard to Agilent to Keysight.







#### myKeysight

#### myKeysight

#### www.keysight.com/find/mykeysight

A personalized view into the information most relevant to you.

#### http://www.keysight.com/find/emt\_product\_registration

Register your products to get up-to-date product information and find warranty information.

KEYSIGHT SERVICES Accelerate Technology Adoption. Lower costs.

#### **Keysight Services**

#### www.keysight.com/find/service

Keysight Services can help from acquisition to renewal across your instrument's lifecycle. Our comprehensive service offerings—onestop calibration, repair, asset management, technology refresh, consulting, training and more—helps you improve product quality and lower costs.



#### Keysight Assurance Plans

#### www.keysight.com/find/AssurancePlans

Up to ten years of protection and no budgetary surprises to ensure your instruments are operating to specification, so you can rely on accurate measurements.

#### Keysight Channel Partners

#### www.keysight.com/find/channelpartners

Get the best of both worlds: Keysight's measurement expertise and product breadth, combined with channel partner convenience.

#### www.keysight.com/find/mta

www.keysight.com/find/smartmixers www.keysight.com/find/pxa www.keysight.com/find/mxa www.keysight.com/find/exa For more information on Keysight Technologies' products, applications or services, please contact your local Keysight office. The complete list is available at: www.keysight.com/find/contactus

#### Americas

Canada (877) 894 4414 Brazil 55 11 3351 7010 Mexico 001 800 254 2440 United States (800) 829 4444

#### Asia Pacific

Australia 1 800 629 485 800 810 0189 China Hong Kong 800 938 693 India 1 800 11 2626 0120 (421) 345 Japan Korea 080 769 0800 1 800 888 848 Malaysia Singapore 1 800 375 8100 0800 047 866 Taiwan Other AP Countries (65) 6375 8100

#### Europe & Middle East

For other unlisted countries: www.keysight.com/find/contactus (BP-9-7-17)

Opt. 3 (IT)

0800 0260637



United Kingdom

www.keysight.com/go/quality Keysight Technologies, Inc. DEKRA Certified ISO 9001:2015 Quality Management System

