


GRL-USB-PD-C2

USB Power Delivery and USB Type-C[™] Tester and Analyzer

The Only Complete USB Type-C Power Delivery Compliance Tester and Analyzer



- Fully integrated does the work of 5 instruments in one platform
- Supports all USB Type-C Power Delivery 3.0 and 2.0 Compliance Tests
- Two fully independent ports -Source/Sink up to 200W
- Supports PHY test automation for DisplayPort and Thunderbolt 3 Alt Modes
- Integrates Qualcomm Quick Charge 4+ and Thunderbolt 3 test items

Product Overview

GRL-USB-PD-C2 (GRL-C2) is the only solution available that supports all compliance test specifications for USB Power Delivery 3.0 and USB Type-C Alternate Mode designs, and enables product developers to quickly run full compliance and validation test suites at the push of a button.

GRL-C2 provides an automated, efficient, and fully-integrated way perform all required USB Power Delivery version 3.0 and 2.0 and related tests over the USB Type-C connector, as well as PHY test automation for USB Type-C Alternate Modes.

GRL-C2 automates all required USB PD compliance tests for power providers (chargers), consumers, dual-role ports, and cable and adapter E-Markers; and is the only solution available that integrates Qualcomm Quick Charge 4+ and Intel Thunderbolt™ 3 test items. GRL-C2 also incorporates analyzer capability to sniff PD traffic.

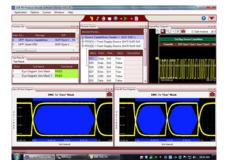
GRL-C2 integrates all required USB PD tests into a single 2-port tester, including all tests supported on GRL's USB-IF approved first generation solution introduced in 2015. Each port can be configured independently as a PD Provider or Consumer. All other PD Protocol and Power tests are fully integrated, removing the need for external electronic loads.

GRL-USB-PD-C2: The only instrument you need for USB Type-C Power Delivery and Alt Mode compliance testing.

Features

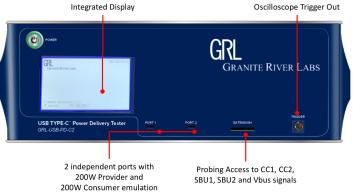
- Supports all required USB Power Delivery version 3.0 and 2.0 and related tests over the USB Type-C connector in one platform
- Integrated PHY Test Controller for DisplayPort, Thunderbolt 3, and HDMI Alternate Mode testing
- Integrated AUX Controller for DisplayPort Source and Sink Physical Layer Testing supporting multiple oscilloscope and BERT platforms
- > USB PD protocol analyzer/sniffer mode, configurable between integrated UFP/DFP controller to DUT or as a 'pass through' using extension adapter
- Supports all USB PD devices including cable and adapter E-Markers, power providers (chargers), power consumers, and dual-role devices
- > Supports DisplayPort over Type-C Alt mode CTS chapter 10 and 11
- Provides two independent PD test ports with 240W Provider and 200W Consumer emulation
- > Integrates Qualcomm Quick Charge 4+ and Intel Thunderbolt 3 tests
- > Runs all other USB PD tests internally, greatly reducing test times
- Access to CC1, CC2, SBU1, SBU2, Vbus signals for waveform capture via front panel extension adapter
- > All power, oscilloscope, and protocol traces saved for further analysis and debug
- > Automatically generates comprehensive .pdf, .csv, .html and .xml test reports

Audication Options Licence Mindows Help	21110	
		-
	200 mm+b+b+b	0
replaces feet feest (12 x Pater in	
replaces Test Result	Passa	
Stratus Catability Fields Decita	1. 10F Port Spe A. Message 1000mc Sorting Supton Stated, No. Papert, N	det line
Source Capability Fields Checks Accept Fields/Checks	1.50P UP95ek2 GootCRC 284.01, 284.01, 7+ 84	_
PSRDY Fields Oracla	1.50P 07P5, 8 Secretar 73 (V34, 6101, 61013, 10, 54, 5600,	
Specification Revision Deck after Contract	1.50P UPPSet 0 GoodCilC & LOTIZ & LOTE T> 0-0	
🛡 🥥 Get Status Pields Onecks	2.50P UPPSek 8 Report PODH One 6.517, 65321, To Brit Belliel.	
DUT sot exponded for Keet message	2 50P 07PS, 8 GenCHC & 6105, 6107, 10 84	
In Q Carl Battary Status Fields Checks	2 50P 0PP5, 1 Acout 65236, 65340, +0 84	
C Q DUT not expended for Kief message	2 30P UPPSet 1 GeodOld E Stat. E Dat. To dat.	
C Q (AT exponded with Not Supported message	2.50P 0PP5. 2 P5.80Y 6.564, 6.960, +0 84	
Constant and the set of paperset menage	2.50P UPSet2 God/RC 6.583 6.988 7+ bd	
Q 13.7 responded with Nat Supported reasonge	2 Gm	
Capabilities sett timely	2 50P 07P5. I Southan 75 1/3A 20147. 201470 bid. bellet.	
Q (J), I' responded with Not Supported message	2.30P UPSet 1 Second Party 2010 2010 10 00 000	
Gathey Capabilities Falds Checks	2 50P UPPGes 6 Geedolic 27152 2218 5P Did 2 50P UPPGes 6 Resent POOR Can 2016 2218 Tr Brt Bellin.	
Q U.T. responded with Net Supported message Q Tetrany Capabilities Fields, Checks Invalid Battery Reference	1.50P 07P58 F GeoCRC 20277 2038 +0 84	
Optimy Lapacities Field Checks Invalid Satisfy Reference Optimy Reported with Not Supported researce	0.50P 0PPS 1 Accel 214.06, 24.06, 40 bd.	
Other and the set of the set	3.50P 0PPS 1 Acord 234.05, 40 86.	
Q 13,7 responded with Not Supported message	3.50° 0°PS. 2.PS.80° 28.65° 40.56° 56	
P Q Manufacture Info Fields Checks	0.50° (795.2 Pt) (0° 28.8.26.9° 40 66. 0.50° (7954) 2 GodCRC 28.91 28.40 T= 96.	
Q UVL responded with Not Exported records		
Gillenvlacture Info Fields Checks Invalid Manufacture Info Target		
Q UVL responded with Not Supported reasonage	3.50P UPSex3 GeeCRC 6.5217.6.576. T= 6d.	
Q Manufacture Into Fality Checks Involuti Marufacture Into Ref Q (3), Two conduct with Not Supported memory	3.50P UFPSek8 Report PODet Ops. 61317 61323 Tr. Brt. Bd888	
- A the address and an address paired	3 SOP DPPS. 8 GenCRC 61334. 61325. <0 bit.	
	. 0.50P DFPS. 1 Accept 6.538. 6.540. +0 Ind.	



Comprehensive Electrical and Protocol Analysis

Fully Automated Compliance Testing



Front Panel



Silicon Valley, USA Hsinchu & Taipei, Taiwan Shanghai, China Dongguan, China Yokohama, Japan Bangalore, India Böblingen, Germany Singapore Penang, Malaysia



World Wide Headquarters

Granite River Labs

3500 Thomas Road, Suite A Santa Clara, CA 95054 USA +1 (408) 627-7608 info@graniteriverlabs.com www.graniteriverlabs.com

Application Specifications

CTS/MOIs Supported	 USB-IF Compliance Test Specifications and MOIs: USB PD 3.0 Power Delivery Test Plan USB PD 2.0 Power Delivery Test Plan Communications Engine MOI (BMC-PHY, BMC-PROT, BMC-POW) Including new multi-tone BMC-PHY-RX-INT test Deterministic MOI (Protocol Analyzer Tests) Source Power Test (SPT) CTS - Including PPS Provider Voltage Step and Consumer Current Fold back. USB Type-C Functional Test Specification (Chargers Only) Alt Mode Tests Specifications: VESA DisplayPort over USB Type-C Thunderbolt 3

GRL-USB-PD-C2 with Windows 7+ PC connected via Ethernet

Required Equipment

Ordering information

For a formal quote and pricing contact info@graniteriverlabs.com

Model Number	Description
GRL-USB-PD-C2	USB Power Delivery and Type-C™ Tester and Analyzer
GRL-USB-PD-C2-CTRL	USB Type-C Physical Layer Test Controller (HW and API Only)
GRL-USB-PD-C2-SUP	Upgrade GRL-USB-PD-CTRL to PD3.0 Tester (SW Upgrade)
GRL-USB-PD	GRL USB PD 3.0 Software for Oscilloscopes (SW Only)
GRL-USB-PD-FLT	GRL USB PD 3.0 Software for Oscilloscopes (SW with USB HW License)
GRL-USB-PD-C2-QCL	Upgrade GRL-USB-PD-C2 to Quick Charge 3.0/2.0 (SW Upgrade)
GRL-USB-PD-C2-QC4F	Upgrade GRL-USB-PD-C2 to Quick Charge 4/4+ (SW Upgrade)
GRL-USB-PD-C2-QCF	Upgrade GRL-USB-PD-C2 to Quick Charge 3.0/2.0 and Quick Charge 4/4+ (SW Upgrade)

About Granite River Labs

Granite River Labs (GRL) provides end-to-end Engineering Services and Test Solutions to help hardware engineers adopt connectivity technologies. A trusted partner of up-and-coming hardware developers to some of the largest companies in the world, GRL combines recognized industry experts, high performance test equipment, and automated test solutions. For additional information or questions regarding Granite River Labs, including quotes, product demonstrations, software and technical assistance, please contact us at: info@oraniteriverlabs.com

© Granite River Labs Asia Pacific Pte. Ltd. All rights reserved. All trademarks used in this document are the property of their respective owners. Product specifications and descriptions in this document subject to change without notice. Contact your sales consultant for the latest information.

USB Type-C[™] and USB-C[™] are trademarks of USB Implementers Forum. Thunderbolt and the Thunderbolt logo are trademarks of Intel Corporation or its subsidiaries in the U.S. and or other countries.

GRL-USB-PD-C2-EN, published Sept. 2017 | updated Jan 2019